Applying for tertiary study in Victoria

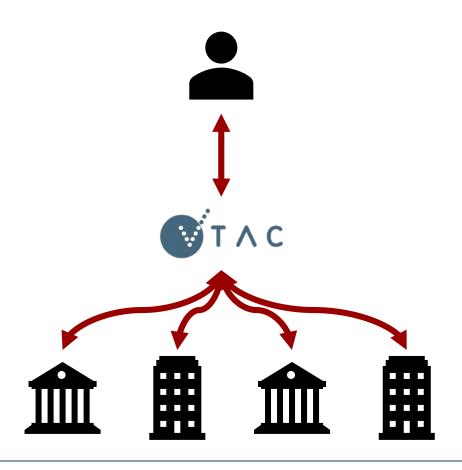
A complete guide to applying for courses, SEAS, and scholarships through VTAC



VICTORIAN TERTIARY ADMISSIONS CENTRE

40 Park Street, South Melbourne, VIC 3205 Telephone: +61 3 9926 1020 www.vtac.edu.au

What is VTAC?



- The Victorian Tertiary Admissions Centre (VTAC) is the central point for applications to Victorian universities, TAFEs, and Independent Tertiary Colleges.
- VTAC also calculates the Australian Tertiary Admission Rank (ATAR) for Victorian Year 12 students.
- Connect with VTAC today to receive updates, tips, and timely reminders:
 - Facebook: <u>facebook.com/vtacguide</u>
 - Twitter: <u>@vtacguide</u>



The VTAC application process – key dates





In this session

Research

Finding and comparing course information

Making sure you're eligible

Apply

Creating a VTAC account

• Filling in your course preferences

SEAS

Applying for special consideration, including under-represented groups

Applying for scholarships

Offers

Getting your course offer

• Accepting, deferring, rejecting

ATAR

How the ATAR is calculated

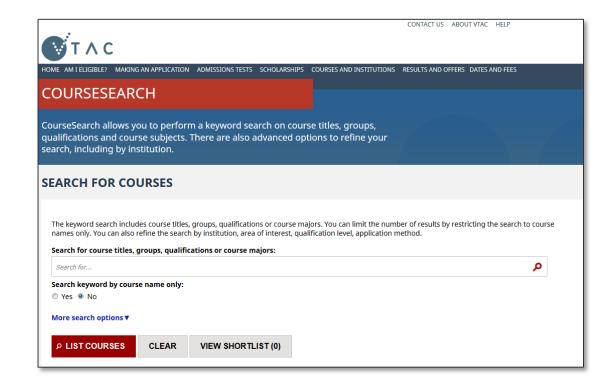
How scaling works





CourseSearch


- Compare course information for all tertiary institutions in Victoria
- Advanced search options include filtering by institution, area of interest, and qualification level
- Available at vtac.edu.au





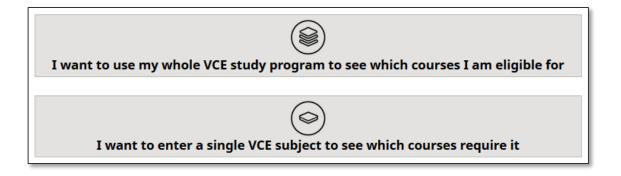
The VTAC CourseSearch app

- Available free for iOS and Android
- After downloading, browse course information online or offline
- You can also use the Prerequisite and Course Explorer from inside the app – enter your VCE studies to find courses where you meet the prerequisites






Prerequisite and Course Explorer



- Enter your VCE study program to see which courses you meet the prerequisites for
- Refine your search by area of interest, institution, qualification level, and more
- Year 10 students can compare different potential VCE programs to see the impact of different subject choices



Year 11 & Year 12 Guide



- Information about how to apply
- A guide to researching and making decisions
- Interviews with students and professionals in various areas
- Pick up a copy from your school or download for free at the VTAC website



Different types of tertiary courses

VET

Higher Education

Cert II-IV

Diploma

Advanced Diploma

Advanced Diploma

Associate Degree

Bachelor Degree Graduate courses



What's in the course description?

Course design

Essential Requirements and Admission Criteria

ATAR profile (for courses using the ATAR)

Policy information



عدد1000 المارية (Colored Colored Colo

Prerequisites

Any VCE subjects you <u>must</u> complete to be eligible for an offer

Personal statement

CASPer test

Online test needed for most teaching courses

Subject adjustments

Extra points for completing VCE subjects relevant to the course

Two types of essential requirements

Essential requirements for selection and application

- Prerequisites
- Interview
- Audition
- Pre-selection kit

Essential requirements for enrolment or graduation

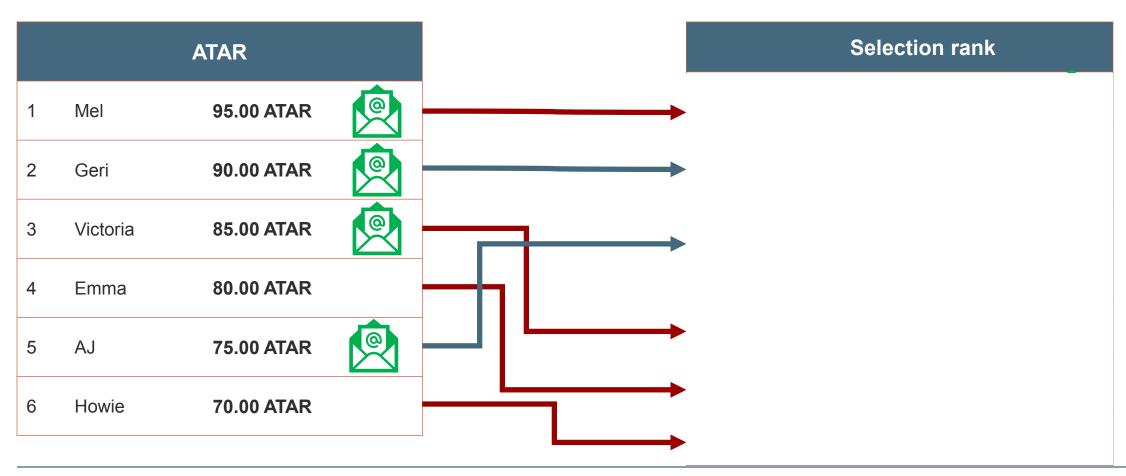
- Immunisations
- Police check
- Working with Children Check

You need to complete these to apply and receive an offer

You don't need to complete these until you have successfully received an offer



Ranking applicants





Publishing information (ATAR-based selection only)

ATAR					
1	Mel	95.00 ATAR			
2	Geri	90.00 ATAR		A	
3	Victoria	85.00 ATAR		a	
4	Emma	80.00 ATAR			
5	AJ	75.00 ATAR			
6	Howie	70.00 ATAR			

Lowest
ATAR to
receive
an offer

Lowest
selection
rank to
receive
an offer

Selection rank				
1	Mel	95.00 ATAR = 95.00 selection rank	©	
2	Geri	90.00 ATAR +subject adjustment = 94.00 selection rank		
3	AJ	75.00 ATAR + SEAS + subject adjustment = 86.00 selection rank		
4	Victoria	85.00 ATAR = 85.00 selection rank		
5	Emma	80.00 ATAR = 80.00 selection rank		
6	Howie	70.00 ATAR = 70.00 selection rank		





Create a VTAC account

- All VTAC applications are completed online using the same VTAC ID and PIN
- Creating an account is a simple question-based process
- If you're a current Year 12 student, make sure you enter your student number so that we can access your results later in the year

Are you currently studying the Victorian Certificate of Education (VCE, any unit level), Victorian Baccalaureate (VB), a standard interstate Australian year 12, or the International Baccalaureate (IB) in Australia or New Zealand?

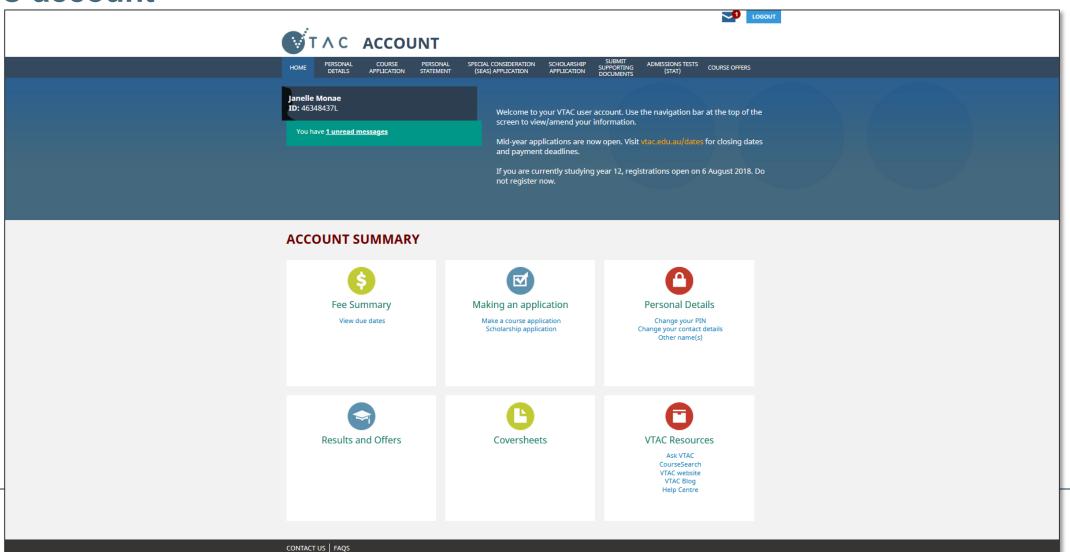
Yes, studying VCE, VB, or standard interstate Australian year 12

Yes, studying IB in Australia or New Zealand

No

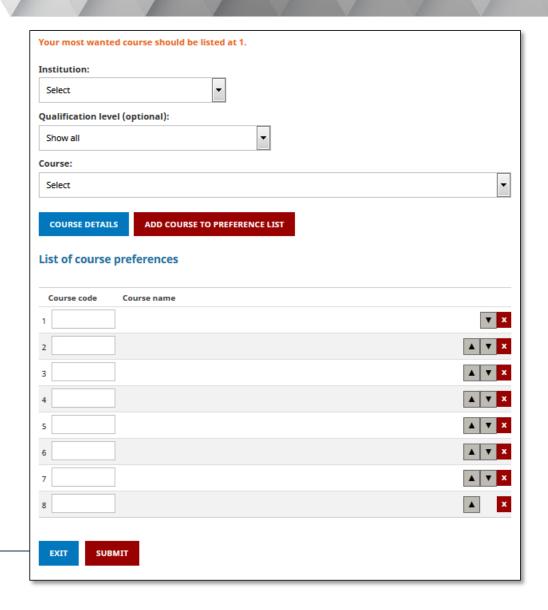


VTAC account



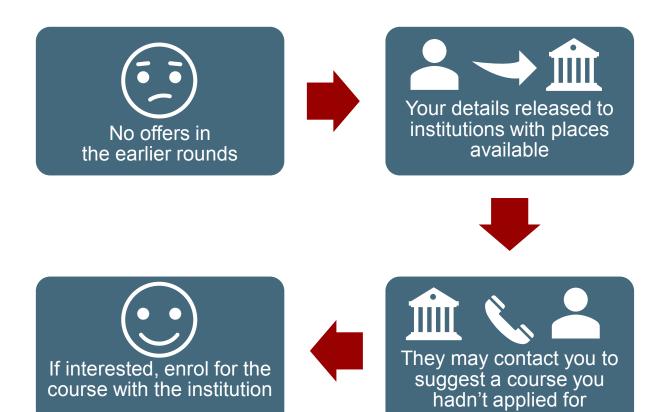
Applying for courses

- List up to eight courses/institutions
- Preference order always list courses in the order you want to get into them
- To add course preferences: Select institution and/or course or type in the course code.
- To move a course on the preference list use the up/down buttons.
- To delete a course use the x button.





Supplementary offers



INFORMATION RELEASE

1. VTAC is currently negotiating with the media to publish offer names on their media platforms (print, digital) for first and second offer intakes in 2017.

If the negotiations are successful do you give permission for VTAC to publish your name and offer details in the media (print, digital)

Yes No

2. Supplementary offers is a service that allows courses with vacancies to make offers to applicants who have received no offers up until and including Round two for 2017. In the event that you don't receive any offers for the first and second intakes in January and February 2017 we need your consent before we forward your details onto courses with vacancies. You can **opt out** of this process at any time

Do you consent to have your personal details provided to general tertiary courses with vacancies so that you may participate in the Supplementary Offer process?

● Yes ● No

Change of Preference



- After applying, you can change your course preferences free-of-charge as many times as you like while Change of Preference is open
- Check the deadlines carefully prior to the start of each round
- The first deadline is for the December offer round, at 4pm on Saturday 14 December 2019
 - Get your preferences in the order you want by this date to maximise your chance of getting the offer you want





Special Entry Access Scheme (SEAS)

- SEAS is the special consideration program used by most institutions
- Filling out a single SEAS application will cover all of your eligible preferences
- Primarily for students who have suffered long-term disadvantage
 - Except: Category 1 (Personal Information and Location) everyone should apply
- SEAS allows selection officers at institutions to grant special consideration for course entry to applicants.



What can SEAS do?

Applicants in ATAR order					
1	Mel	95.00 ATAR = 95.00 selection rank			
2	Geri	90.00 ATAR +subject adjustment = 94.00 selection rank			
3	Victoria	85.00 ATAR = 85.00 selection rank			
4	Emma	80.00 ATAR = 80.00 selection rank			
5	AJ	75.00 ATAR + SEAS + subject adjustment = 86.00 selection rank			
6	Howie	70.00 ATAR = 70.00 selection rank			

- SEAS does not exempt you from completing essential requirements and compulsory admission criteria.
 - You must study course prerequisites, attend all interviews, sit any required tests, and submit all required folios and forms.
- SEAS is not a guaranteed entry scheme or reserved quota, but may allow you to gain entry to a course with a lower ATAR than otherwise



SEAS categories

Category 1: Personal information and location

- As simple as ticking a box
- All applicants should apply for this category

Category 2: Disadvantaged financial background

Category 3: Disability or medical condition

Category 4: Difficult circumstances


• E.g. disruption to living situation, affected by illness or death of relative/friend, natural disaster, refugee status



Financial documentation



OR





OR





SEAS documentation – categories 3 & 4

Where needed:

- Impact statement written by applicant
- Statement of support written by health practitioner or relevant responsible person

Impact statements without an accompanying statement of support will not be considered.

For more information about SEAS documentation, visit www.vtac.edu.au



Scholarships

- VTAC collects scholarship applications for many institutions
 - One application, many institutions
- Scholarships are not just for academic performance
- Many equity scholarships have similar documentation requirements to SEAS
 - Statements must be submitted separately for each using the correct coversheet.
- List of scholarships available on the VTAC website
 - Including scholarships which require direct applications to institutions



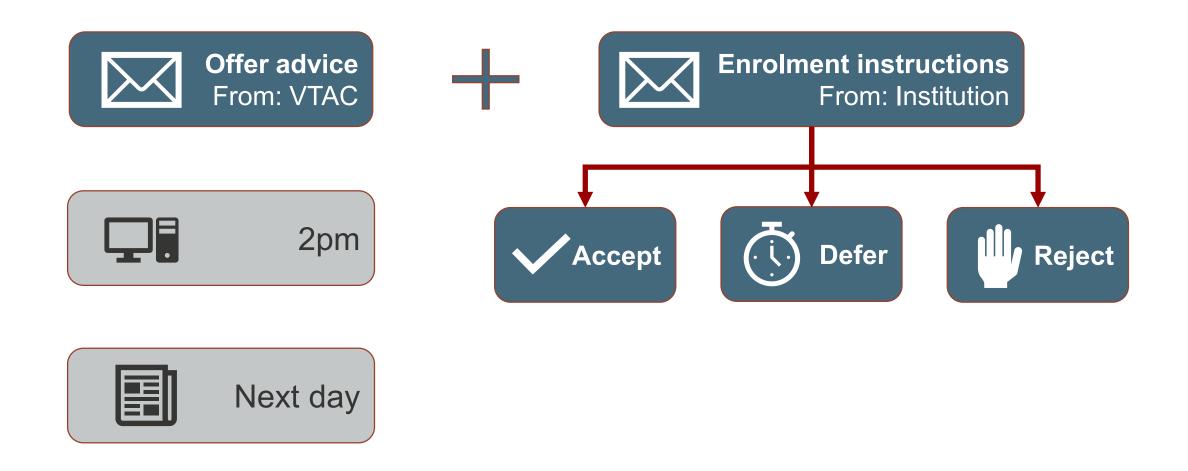




Six offer rounds









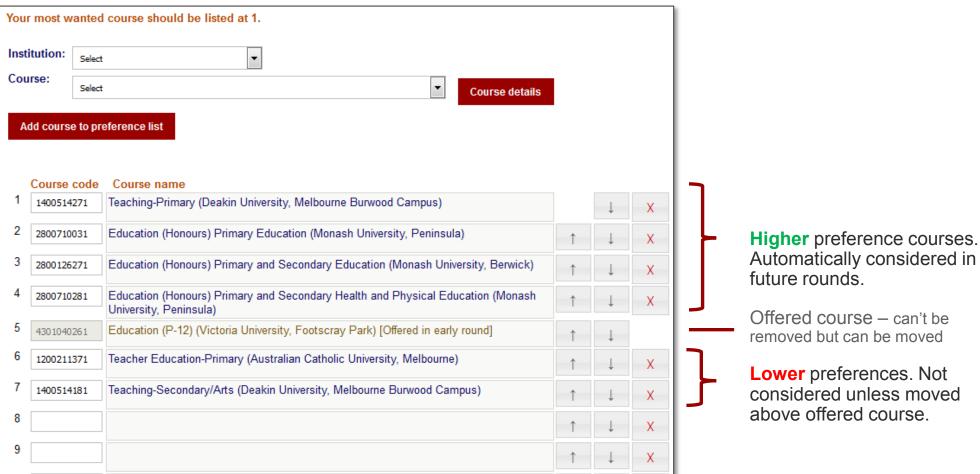
Always accept an offer



The offer process will continue regardless of whether you have accepted or rejected your offer.



You will be automatically considered for any higher preferences







Australian Tertiary Admission Rank (ATAR)

What is it?

- A tool for tertiary selection based on relative performance in the VCE
- It's a rank, not a score

How is it calculated?

- VTAC receives your study scores from VCAA and scales them for fairness
- Your aggregate is calculated from the highest permissible combination of your subjects
- The aggregates for everyone are placed in order for conversion to the **ATAR**, which is a percentile scale



Scaling



Why?

- Study scores received from the VCAA are a rank for that particular subject
- 30 is the average for every study, regardless of how competitive the cohort



How?

• By looking at the students undertaking the study this year, and their performance in their other studies



For what?

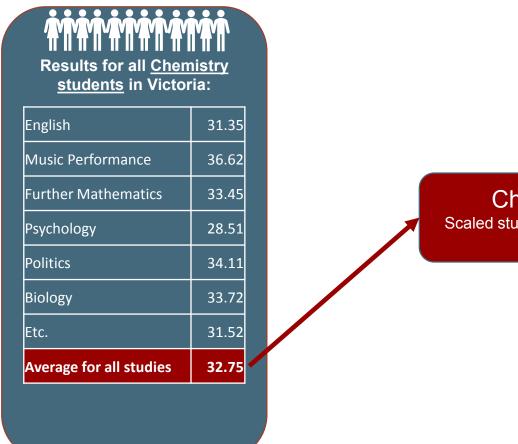
- Scaled scores are used only for the calculation of the ATAR
- Prerequisites and subject adjustments are based on raw study scores



The scaling process



Raw study score average: 30





Scaled study score average: 32.75



Composition of the aggregate

Highest eligible **English** group subject

Next highest eligible subject

Next highest eligible subject

Next highest eligible subject

10% of next highest (or other increment)

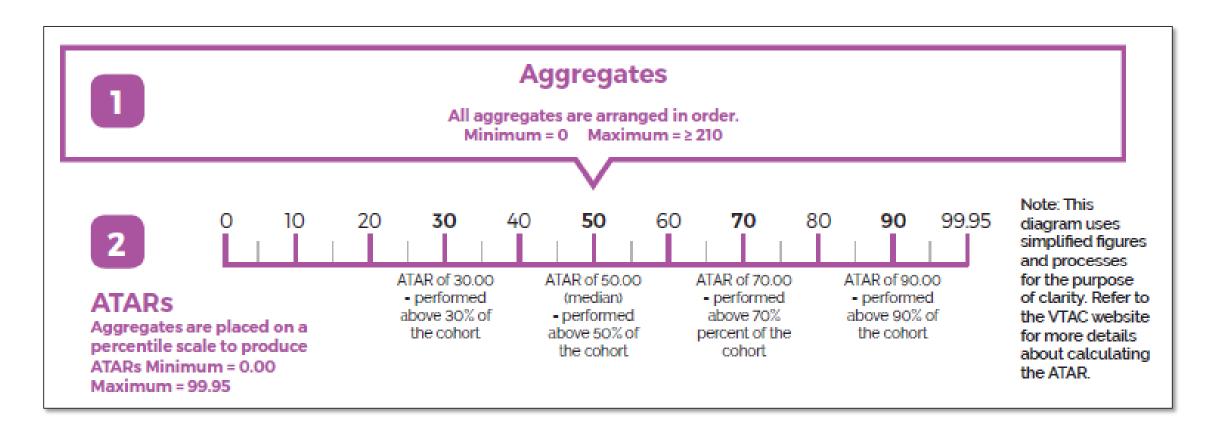
10% of next highest (or other increment)

The "Primary 4" subjects (required to receive an ATAR)

Increments (only if available)



Calculating the ATAR





How do I get my ATAR and VCE Results?

Online

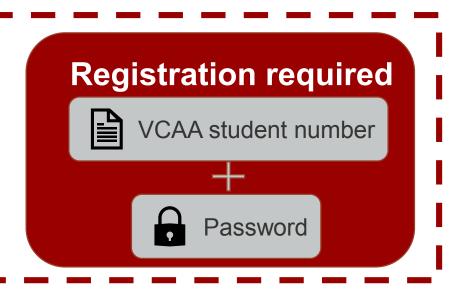
Free online access at resultsandatar.vic.edu.au

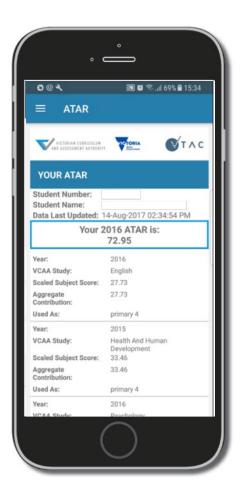
Results app

- Free download of joint VCAA/VTAC results app
- ATAR also available in the VTAC app

Mail

 Paid VTAC applicants will receive a printed ATAR statement







Need help?

- At school? Talk to your careers adviser
- Call VTAC on (03) 9926 1020
- Email us through your VTAC account
- Send VTAC a Facebook message

More information

- Step-by-step info on the VTAC website
- Articles in the VTAC Year 11 & Year 12 Guide (printed copies at school or free PDF online)
- Fact sheets on the VTAC website
- Short videos on our YouTube channel

